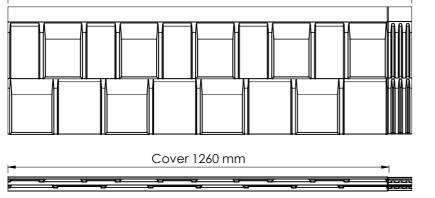


CF SHINGLE Panels (Figure 12)

[CF = Concealed Fastening]

Units of Measurement = Millimetres (mm)



Cover 370 mm 185 mm

Figure 12.1 Tile Dimensions

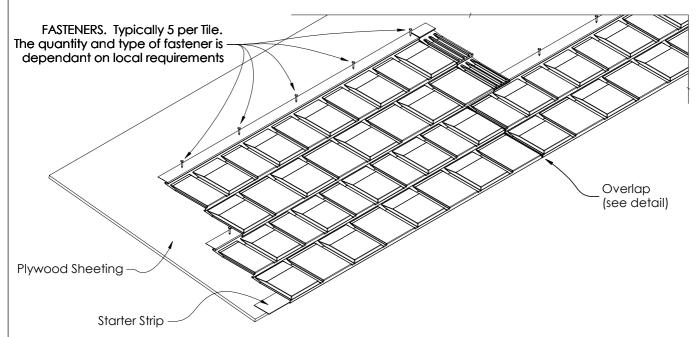
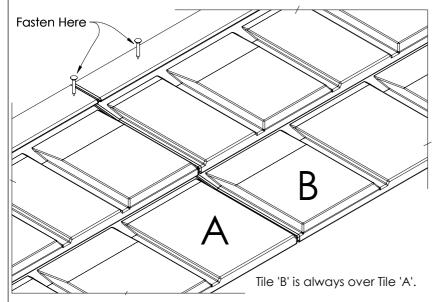


Figure 12.2 Fastening Detail



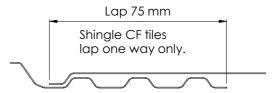


Figure 12.4 Side Lap Detail

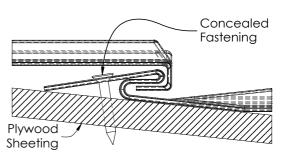


Figure 12.5 Nose Lap Detail

Figure 12.3 Overlap Detail